PRODEK Folding Platform

Instruction/Safety Manual Self Closing Mobile 1 Person Low Level Working Platform

Maximum safety working load 150Kg

For more information, please contact us via:

Phone: 01452 915036


Email: sales@ladders999.co.uk Website: www.ladders999.co.uk

Always carry out a risk assessment for each task before you start work, to ensure PRODEK Folding Platform is the correct mode of

access for the task that is being undertaken.



1. With PRODEK closed, lift into position on a flat level surface.



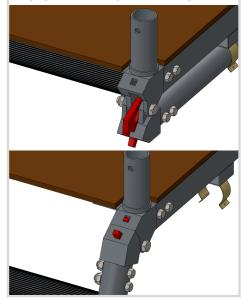
2. Unfold ladder legs one side at a time.



3. Unfold ladder legs one side at a time



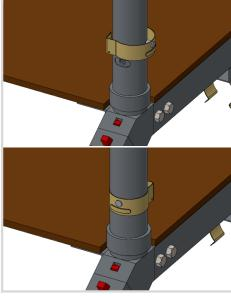
4. Ensure the locking hinge has engaged at the top of each leg



5. Place side rail verts onto the spigots from the base



6. Rotate frame clip and use to secure side to platform.















Component List:

1 x Deck

2 x Deck Rail

All replacements can be purchased directly from Lansford Access Ltd

Units 2 & 10 Chancel Close Trading Estate Eastern Avenue Gloucester GL4 3SN

Tel: 01452 915006 www.ladders-999.co.uk









Do not

Never stand on the access ladder to work









Inspect before use

damaged equipment

of access to another place

where these potentially exist



